ght © 2013 by JACoW — cc Creative Commons Attribution 3.0 (CC-BY-3.0

GENERATING POLARIZATION CONTROLLABLE FELS AT DALIAN COHERENT LIGHT SOURCE *

T. Zhang, H.X. Deng[†], D. Wang, Z.T. Zhao, SINAP, Shanghai 201800, China W.Q. Zhang, G.R. Wu, D.X. Dai, X.M. Yang, DICP, Dalian 116023, China

Abstract

The property of the FEL polarization is of great importance to the user community. FEL pulses with ultra-high intensity and flexible polarization control ability will absolutely open up new scientific realms. In this paper, several polarization control approaches are presented to investigate the great potential on Dalian coherent light source, which is a government-approved novel FEL user facility with the capability of wavelength continuously tunable in the EUV regime of 50-150 nm. The numerical simulations show that both circularly polarized FELs with highly modulating frequency and $100~\mu\mathrm{J}$ level pulse energy could be generated at Dalian coherent light source.

INTRODUCTION

The coherent x-ray light sources with unprecedent brilliance have been already been achieved by the human beings now, i.e. the hard x-ray free-electron laser (FEL) facilities operating on self-amplified spontaneous emission (SASE) mode, LCLS [1] and SACLA [2]. To date, the pursuit of much more compact design [3, 4], fully coherency [5, 6] and flexible polarization control [7, 8] are becoming more and more demanding in the scientific community. Taking the great advantages of FELs, the polarization controllable powerful radiation pulses could be used as efficient probes to investigate the chirality compounds, from infrared to hard x-ray regimes.

Recently, a novel fully coherent EUV light sources have been funded and put into construction at Dalian Institute of Chemical Physics, i.e. Dalian coherent light source (DCLS) [9, 10]. With the capability of generating $100~\mu\mathrm{J}$ FEL pulses at arbitrary frequency between 50-150 nm, DCLS also has the great potential on lasing the polarization controllable FELs.

In this paper, we will discuss the polarization control approches at DCLS by the newly built one-dimensional time-dependent FEL simulation code —PELICAN [11], also accompanies the outline of DCLS and the polarization control experiment by crossed planar undulators at Shanghai deep ultra-violet free-electron laser test facility (SDUV-FEL) [12, 13].

Table 1: Parameters overview of DCLS

Parameter	Symbol	Value	Unit
Electron Beam Energy	E_b	300	MeV
Relative Energy Spread	η	1×10^{-4}	
Norm. Emittance	ϵ_n	1 - 2	$\mu\mathrm{m}$
Peak Current	I_{pk}	300	A
Seedlaser Wavelength	$\lambda_{ m seed}$	240 - 360	nm
Seedlaser Width (FWHM)	$\tau_{ m seed}$	1.0	ps
Radiator Period length	λ_r	30	mm
Radiator Parameter	a_r	0.3 - 1.6	
FEL Wavelength	$\lambda_{ ext{FEL}}$	50 - 150	nm
FEL Pulse Energy	$W_{ m FEL}$	≥ 100	μJ

DALIAN COHERENT LIGHT SOURCE

DCLS is designed to be working on the HGHG-FEL principle at 2-5 harmonics of the optical parametric amplification (OPA) seed laser, accordingly gap-tunable undulators are adjusted to lase at EUV wavelength regime of 50 to 150 nm, with the FEL pulse energy surpassing 100 μ J. The overview parameters of DCLS can be found from Table 1. Up to now, DCLS has been approved to step into the construction phase, and the first lasing is expected at the end of 2015.

FEL POLARIZATION CONTROL

Conventionally, there are two approaches to directly control the polarization status of FEL pulses, i.e. by the elliptical permanent undulator (EPU) and the crossed planar undulator (CPU). CPU approach was originally proposed by Kim in high-gain FEL [7] and further extended [8, 14, 15], from which two identical planar undulators with orthogonal magnetic orientations are responsible for the two linear polarized components of the final received FEL pulses, the electro-magnetic phase shifter between the two undulators is used to tuning the phase differences so as to achieving the modulated polarization.

While the EPU approach is much more straightforward, the two crossed fields are generated simultaneously but the polarization cannot be tuned fast due to the slow mechanical movement. However, FELs from EPU could be almost perfect circularly polarized, which have already been demonstrated at the Elettra storage ring [16] and FERMI FEL [17].

In order to take the imperfection effects of EPU, we develop PELICAN to study the FEL polarization control at DCLS both with CPU and EPU approaches.

ISBN 978-3-95450-122-9

02 Synchrotron Light Sources and FELs

^{*}Work supported by Major State Basic Research Development Program of China (2011CB808300), and Natural Science Foundation of China (11175240 and 11205234)

[†] denghaixiao@sinap.ac.cn

Figure 1: Schematic layout of DCLS with polarization control module.

Crossed Planar Undulator

The schematic layout of DCLS is shown in Fig. 1, from which one can also see the polarization control module (PCM). To control the FEL polarization, PCM could be used as CPU or EPU, respectively. The CPU approaches could be used as when the gaps of the main radiator line are opened up, i.e. the micro-bunched electron beam drifts through to the end where a small section of CPU is placed. The CPU is grouped by two planar undulator with the same total length of 1.5 m and period of 30 mm.

The start-to-end (s2e) simulation is performed with ASTRA, ELEGANT, GENESIS and PELICAN. Consider cases of electron beam with X-band structure or not, the simulated results indicate that the slippage effect together with the nonlinear residual energy chirp contribute less influences to the final polarized FEL pulses with X-band. The typical polarization degrees over the full operational wavelength regime could be found Fig. 2a, and Fig. 2b shows the highly circularly polarized FELs ($\lambda_s=50$ nm) could be obtained with the handedness switching between left and right.

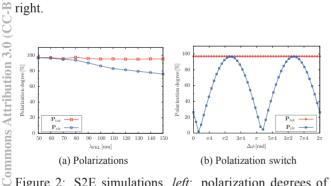


Figure 2: S2E simulations, *left*: polarization degrees of the FEL pulses with CPU (X-band off), *right*: polarization modulating by phase-shifter.

CPU also can be used another manner, i.e. keep the main radiator line still, let the radiated electron beam pass through CPU to achieve much high FEL power, but it is hard to control for achieving FEL pulses with much higher circular polarization, due to the rather different power gain betained in the two undulators.

Elliptical Permanent Undulator

Since the FEL fields, E_x and E_y are always simultaneous in the EPU, thus the polarization control approaches

mentioned in CPU are also suitable. Here we use PELICAN to investigate the undulator phase error effect to the polarization property from EPU. The EPU of PCM has the total length of 3 m and the same period length as CPU's. Firstly, the electron beam traverse the opening main radiator line to radiate. The phase error is taken into account only at one direction, e.g. $\delta\phi_x=0$, $\delta\phi_y$ varies from $0-100^\circ$, the simulated polarization status could from Fig. 3, so it is optimistic that the phase error within 20° could make almost perfect circularly polarized FEL pulses from EPU.

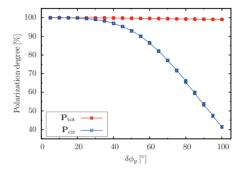


Figure 3: Phase error effect to the FEL polarization in EPU

On the other hand, the EPU approah could also be used to generate high circularly polarized FELs with powerful pulse energy output. After undergoing proper exponential gain in the main radiator line, the generation of powerful nearly perfect circularly polarized FELs relies on the fact that the FEL power increases several times in the last placed EPU section.

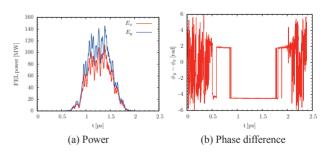


Figure 4: S2E simulations for circular polarization FEL with high power output, *left*: FEL powers in E_x and E_y direction, *right*: The phase difference of E_x and E_y .

Here we simulate the case at the wavelength of 50 nm. The radiated bunched electron bunch contributed linear polarized FEL pulse with the peak power of ~ 30 MW is then sent into the last EPU to stimulate FEL gain at the crossed orientation to produce E_y and simultaneously amplify E_x . Due to the densely micro-bunched electron beam, E_x and E_y grows significantly within about 1-2 power gain length, i.e. the nearly same level field amplitudes and smooth phase difference could be formed. Fig. 4 shows the FEL pulses at the end of EPU module, the polarization evolution along the EPU section could be found from Fig. 5. One can see that about 95% circularly polarized FEL pulse

02 Synchrotron Light Sources and FELs

ISBN 978-3-95450-122-9

is obtained; and the pulse energy is about $130~\mu\mathrm{J}$ while the output energy is only $2~\mu\mathrm{J}$ in the case with only one EPU section is used.

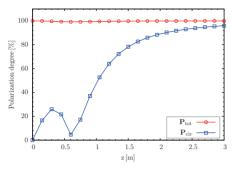


Figure 5: The polarization status evolution along the EPU section.

CPU EXPERIMENT AT SDUV-FEL

The FEL polarization control experiment by CPU approach at SDUV-FEL is on-going now [18]. Since this is a proof-of-principle experiment for the future Shanghai soft x-ray FEL facility, the learnt experiences could also give some clues for the polarization control at DCLS [13].




Figure 6: The installed CPU with phase-shifter at SDUV-FEL.

Now the CPU with electro-magnetic phase-shifter section are installed on the SDUV-FEL now, Fig. 6 shows the photograph of such configuration. The magnetic measurements of PMU50-V (which is a newly built undulator to produce the vertically linear polarized FELs) and the small phase-shifter indicate the hardware fulfill the requirement of the physical designs. The electron trajectory and shifted phases could be found from Fig. 7a and Fig. 7b, respectively. The off-line optical diagnostic station already has been setup and calibrated, the next plan is to install them into the final optical measurement hutch and configure the remote control system [19]. Experimental results are expected to be got later this summer if all goes well.

CONCLUSIONS

The polarization control of FEL pulses is becoming more and more demanding in the user community. In this pa-



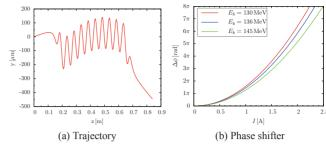


Figure 7: Trajectory and shifted phase from magnetic measured result of PMU50-V and phase-shifter, *left*: calculated electron trajectory in PMU50-V at the gap of 14 mm, *right*: the shifted phases at different stimulated currents.

per, we have proposed several FEL polarization control approaches for Dalian coherent light source, the s2e simulations with newly developed FEL code indicate that FEL pulses with flexible polarization characteristics could be achieved. By the crossed planar undulator with phase shifter, DCLS could provide FEL pulses with fast switching polarization, but with small amount pulse energy, while by proper configuring the elliptical permanent undulator, DCLS could serve the user with nearly circularly polarized FEL pulses with the pulse energy surpass 100 μ J. Also the polarization control plans at DCLS will benefit a lot from the on-going CPU polarization experiment on highgain seeded FEL at SDUV-FEL. It could envision that the polarization control with CPU and EPU or even a pair of crossed EPU will make the light sources from free-electron laser facilities much more useful and versatile.

REFERENCES

- [1] P. Emma, et al., Nat. Photonics 4 (2010) 641.
- [2] T. Ishikawa, et al., Nat. Photonics 6 (2012) 540.
- [3] J. Dai, et al., Phys. Rev. Lett. 108 (2012) 034802.
- [4] Z. Huang, et al., Phys. Rev. Lett.109 (2012) 204801.
- [5] Z.T. Zhao, et al., Nat. Photonics 6 (2012) 360.
- [6] J. Amann, et al., Nat. Photonics 6 (2012) 693.
- [7] K.J. Kim, Nucl. Instr. Meth. A 445 (2000) 329.
- [8] H. Geng, et al., Nucl. Instr. Meth. A 622 (2010) 276.
- [9] T. Zhang, et al., "Design of a wavelength continuously tunable ultraviolet coherent light source", IPAC'12, New Orleans, 2012, TUPPP057, p. 1727, http://www.JACoW.org
- [10] H.X. Deng, et al., arXiv: 1303.6734.
- [11] T. Zhang, et al., "FEL Polarization Control Studies on Dalian Coherent Light Source", Chinese Physics C, 2013, to be published, or arXiv:1301.3597.
- [12] Z. Zhao, et al., Nucl. Instr. Meth. A 528(2000)591.
- [13] T. Zhang, et al., Nucl. Instr. Meth. A 680 (2012) 112.
- [14] Y. Ding, et al., Phys. Rev. ST A.B 11 (2008) 030702.
- [15] Y. Li, et al., Nucl. Instr. Meth. A 613 (2010) 163.
- [16] C. Spezzani, et al., Phys. Rev. Lett. 107 (2011) 084801.
- [17] E. Allaria, et al., Nat. Photonics 6 (2012) 699.
- [18] H.X. Deng, et al., "Status of polarization control experiment at Shanghai deep ultraviolet free electron laser", FEL'12, Nara, 2012, TUPD10, http://www.JACoW.org
- [19] H.X. Deng, et al., "FEL Polarization Control Experiment at SDUV-FEL", TUPEA032, these proceedings.

right © 2013 by JACoW — cc Creative Commons Attribution 3.0 (CC-BY-3.0)