# DEVELOPMENT PLAN FOR PHYSICS APPLICATION SOFTWARE FOR FRIB DRIVER LINAC \*

M. Ikegami, G. Shen, Facility for Rare Isotope Beams, Michigan State University, MI 48824, USA

### Abstract

Facility for Rare Isotope Beams (FRIB) is a high-power heavy ion accelerator facility currently under construction at Michigan State University. We recently decided to adopt EPICS V4 for the architecture for commissioning application software development for FRIB linac. In this paper, we present our plan for the commissioning application development with its present status.

### **INTRODUCTION**

Facility for Rare Isotope Beams (FRIB) is a high-power heavy ion accelerator facility currently under construction at Michigan State University under a cooperative agreement with the US DOE [1]. Its driver linac operates in CW mode and accelerates all stable ions to energies above 200 MeV/u with the beam power on target up to 400 kW. The linac has a folded layout as shown in Fig. 1, which consists of a frontend, three Linac Segments (LSs) connected with two Folding Segments (FSs), and Beam Delivery System (BDS) to deliver the accelerated beam to target. The linac is located in a tunnel underground with the exception of two ECR ion sources located on the ground level (not shown in Fig. 1). The beam is delivered to the linac tunnel through a vertical beam drop. LSs consist of two types of superconducting QWRs (Quarter Wave Resonators) with geometrical  $\beta$  of 0.041 and 0.085, and two types of superconducting HWRs (Half Wave Resonators) with geometrical  $\beta$  of 0.29 and 0.53. LS1, LS2, and LS3, respectively, have 14, 24, and 6 cryomodules. The total number of superconducting cavities is 332 including rebuncher cavities in FSs. The linac has four tuning beam dumps, BD FS-1a, BD FS-1b, BD FS-2, and BD BDS, as shown in Fig. 1.

FRIB driver linac is substantially larger both in scale and beam power than existing facilities of a similar kind, which poses significant challenges in realizing beam commissioning or initial tuning of operating parameters. Efficient commissioning is essential to minimize the risk of component damage by beam loss during the commissioning. Then,

\* Work supported by the U.S. Department of Energy Office of Science under Cooperative Agreement DE-SC0000661.

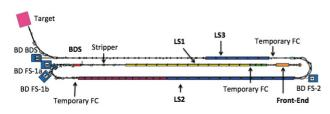


Figure 1: Schematic layout for FRIB driver linac.

**6:** Beam Instrumentation, Controls, Feedback, and Operational Aspects

high level application software assisted by online model is essential to realize efficient commissioning. In addition, we expect frequent change of accelerated ion species to meet the request from users once user operation is started. Judging from the present operation cycle of coupled cyclotron facility in Michigan State University, we may change ion species once in a week or two. Then, swift retuning after switching ion species is essential to realize high beam availability. It will require physics application to support model based retuning. We present our plan to develop physics applications to serve these purposes in this paper while our present emphasis is put on those to support commissioning. We here define physics applications as high level application software for commissioning utilizing model. We also discuss our plan to develop software infrastructure to support those applications and their development in this paper. Our discussion here does not include simple OPIs (Operator Interfaces) to show and set values for PVs (Process Variables) which is supposed to support accelerator operation.

### ARCHITECTURE FOR PHYSICS APPLICATION SOFTWARE

While we have assumed OpenXAL [2] for the architecture for physics application software development, we recently decided to adopt EPICS V4 [3] for the architecture instead of OpenXAL. EPICS V4 has been rapidly developed to support recent commissioning of NSLS-II, and we can take advantage of the most up-to-date developments by adopting it. Its nobel design features include three-tier structure with middle layer services which enables efficient development of high level applications (See Fig. 2).

One of the advantages of OpenXAL is the integrated online model. However, OpenXAL model does not support features specific but essential to FRIB linac including multicharge state acceleration, non-axial symmetric field of an RF cavity, etc. It necessitates significant extension of func-

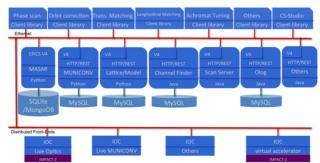


Figure 2: Planned architecture for FRIB physics application.

**MOPWI023** 

1201

6th International Particle Accelerator Conference DOI. ISBN: 978-3-95450-168-7

tionality of OpenXAL model to support those features. Anaf other advantage of OpenXAL is the available set of com-set is missioning application software mainly developed for SNS commissioning. However, the applicability of those applications to FRIB linac should be carefully verified because of the difference of assumed lattice. We note that solenoid 2ª lattice instead of quadrupole lattice are used, and that nonaxisymmetric components of the RF cavity field are nonprototype for the online model to meet FRIB specific needs which has not been integrated into the OpenXAL architec-ture [4,5]. In short, we may have little benefit for advantages of OpenXAL.

to the Meanwhile, most of EPICS V4 services are applicable to FRIB without significant modifications except for those related to online model. As the online model in NSLS-II has been developed for an electron ring, we need to develop adequate online model for FRIB use. adequate online model for FRIB use.

naintain After evaluating the recent development for EPICS V4, we concluded that combination of EPICS V4 and the inhouse developed online model will be the most reasonable house developed online model will be the most reasonable choice for architecture to support development of physics application software for FRIB driver linac as it enables us to focus our resources to FRIB specific developments while to focus our resources to FRIB specific developments while  $\stackrel{\circ}{\exists}$  taking advantage of the benefits from recent developments

# STRATEGY FOR ONLINE MODEL DEVELOPMENT

fi taking advar jo in NSLS-II. uo taking advar STRA STRA As we discussed above, we have been developing an online model in-house to meet FRIB specific needs [4,5]. The 2015). emphasis of the development is put on fast execution speed and coverage of FRIB specific needs. To realize the fast exe-0 cution speed, each accelerator component is modeled with a licence thin kick neglecting the space charge effect. The code is designed to accommodate multi-charge-state acceleration and 3.0] non-axisymmetric field of an RF cavity. We call this model as TLM (Thin Lens Model), and we are developing an on-37 20 line model and virtual accelerator utilizing this model.

The specific features required for FRIB include the following;

- Solenoid focusing lattice
- Non-axial symmetric field component from RF cavity
- Multi charge state acceleration
- Achromat arc sections between linac segments
- · Second order achromat with sextupole magnets

The physics model of TLM was verified with Matlab model, and it has been converted into a JAVA code to improve the execution speed. Its benchmark against IMPACT [6] code has mostly been completed and we are now implementing interface to utilize it as an online model and virtual accelerator.

In addition to TLM-based online model and virtual accelerator, we plan to develop those based on IMPACT also. We adopt IMPACT as the reference simulation code in designing FRIB linac. IMPACT is a three-dimensional PIC (Particle-In-Cell) code originally for modeling of spacecharge dominated beams. We have been utilized it to track particles in FRIB linac taking advantage of its robust framework while the space-charge effect is negligible in most part of our linac. Although a 3D PIC simulation is generally time-consuming, IMPACT has a function to turn off all PIC calculations for zero-current simulation. We are developing a particle-tracking-based online model and virtual accelerator utilizing this function. We plan to utilize IMPACTbased virtual accelerator to verify the commissioning algorithms, and IMPACT-based online model to supplement TLM-based online model. IMPACT-based online model will be slower than the TLM-based counterpart, but it has an advantage in coverage of special elements, such as sextupole magnets, and its accuracy.

# FIVE MAJOR APPLICATIONS

We have identified the following five major applications to support commissioning of FRIB linac for which we focus resources for development.

- · Phase and amplitude scan for RF cavities
- Orbit correction
- · Transverse and longitudinal matching
- Achromat tuning
- · Energy manager

The first four applications respectively correspond to four major tuning activities assumed in the commissioning, for which we don't elaborate the detailed tuning procedures in this paper. The energy manager application calculates the operating parameters for different operation conditions based on a set of operation parameters established with a beam-based tuning. Use cases for this application include to find phase settings to recover the operation with a different amplitude set-point for a cavity and to find a set of operation parameters for different ion species. The former will be required to restore the operation after a cavity failure.

# SCRIPTING ENVIRONMENT

Before investing significant effort in application development, we plan to prototype the application to verify the tuning algorithm carefully. This process is especially important for FRIB linac with no other facility of a similar kind in scale and beam power. We assume to use scripting environment for prototyping and verify the tuning algorithm with IMPACT-based virtual accelerator. We plan to adopt Python and Matlab for scripting environment.

We can utilize the scripting environment for efficient prototyping in preparing commissioning applications. After

work may be used under the terms of the

this ,

from

6: Beam Instrumentation, Controls, Feedback, and Operational Aspects

6th International Particle Accelerator Conference ISBN: 978-3-95450-168-7

fig Filter +				Pv Name	Saved Connection	Not Restore	Saved Value	Uve Value	0#	Saved Timestamp	Saved Status	Saved Se.
ect Config(x)				V_1451_875-DCH_D1937.8_CSET	Connected	0	0.0	0.0		1989-32-31 19:00:00	HH,AARH	NO, ALARM
Coolig Namo Cool	Right	Description		V_1151_CF01/CAV2_01991-AMPL_CSET	Connected	0	0.275	0.275		1989-12-31 19:00:00	HH,AAH	NO,ALARM
NAC_VA1_20150303 1	FRE Virtual A	celerator 1 UNAC Set		V_1451_CF01-CAV1_01986-PHA_CSET	Connected	0	134.766	134.766		1999-12-31 19:00:00	HH, ALARH	NO,ALARH
				V_1.LS1_CF01.CAV1_01906.AMPL_CSET	Connected	0	0.275	0.275		1989-12-31 19:00:00	HH,AAH	ND, ALARM
				V_1451_CR01-S0L3_D1912-8_CSET	Connected	0	8.2	8.2		1989-12-31 19:00:00	HH,AAH	NO_ALARM
				V_1451_C811-5042_D1892.8_CSET	Connected	0	6.8	6.8		1999-32-31 19:00:00	HH, ALARH	NO,ALARM
				V_1451_C01+5041_01072-0_CSET	Connected	0	0.0	8.0		1989-12-31 19:00:00	HH,AAH	ND, ALARM
			0	V_1451_C811-DCV_D1912-8_CSET	Connected	0	0.0	0.0		1989-32-31 19:00:00	HH, ALARH	NO ALARM
				V_14S1_CR11.DCV_D1892.8_CSET	Connected	0	0.0	0.0		1999-12-31 19:00:00	HH,ALARH	NO,ALARM
				V_1451_C8110CV_01872-8_C58T	Connected	0	0.0	0.0		1989-12-31 19:00:00	HH,AAH	NO,ALANN
				V_1451_CE11-DCH_01912-8_CSET	Connected	0	0.0	0.0		1989-12-31 19:00:00	HH,AJARH	NO_ALARH
		2		V_1451_CELLOCH_01892.0_CSET	Connected	0	0.0	0.0		1999-12-31 19:00:00	HH,ALARH	ND_ALARM
hot Desc				V_1451_C811-DOH_01872-8_C587	Connected	0	0.0	0.0		1989-12-31 19:00:00	HH,AAN	NO_ALANN
time range:				V_1451_CELLCAVE_D1918 PHA_CSET	Connected	0	-38.42	-38.42		1989-12-31 19:00:00	HH,AARH	NO,ALARH
	2015-03-04 18-05	24 2		V_1151_CEL1-CAVE_D1918-AMPL_CSET	Connected	0	1.0	1.0		1989-12-31 19:00:00	HHAARH	ND_ALARM
	2015-03-04 18-05		16	V_1451_CEL1-CAV7_D1906/PHA_CSET	Connected	0	250.704	250.704		1989-12-31 19:00:00	HH,AAN	NO_ALARM
t Snapshot(s)				V_1451_CEL1-CAV7_D1906.AMPL_CSET	Connected	0	1.0	1.0		1989-12-31 19:00:00	HH,AARH	NO,ALARH
	shot Id Description	Time stamp	18	V_1151_CEL1-CAV6_D1902-PHA_CSET	Connected	0	97.668	97.668		1989-12-31 19:00:00	HHAANH	ND_ALARM
MC_VA1_20150303 1	test	2015-03-04 18:05:4	19	V_1451_CR11-CAVE_D1902-AMPL_CSR1	Connected	0	1.0	1.0		1989-12-31 19:00:00	HH,AAN	NO_ALARM
			20	V_1451_CEL1-CAV5_D1898-PHA_CSET	Connected	0	305.586	305.586		1989-12-31 19:00:00	HH,AARH	ND_ALARH
			21	V_1151_CEL1-CAV5_D1898-AMPL_CSET	Connected	0	1.0	1.0		1989-12-31 19:00:00	HHAANH	ND_ALANN
			22	V_1151_CEL1-CAV4_D1886/PHA_CSET	Connected	0	217.26	217.25		1989-12-31 19:00:00	нн,аам	NO,ALARM
			23	V_1.151_CEL1:CAV4_D1806.AMPL_CSET	Connected	0	1.0	1.0		1989-12-31 19:00:00	HH,AAH	ND_ALARH
			24	V_1151_CEL1-CAV3_D1882/PHA_CSET	Connected	0	67.122	67.122		1989-12-31 19:00:00	HH,AANH	NO_ALANN
			25	V_1451_CEL1-CAV3_D1882.AMPL_CSET	Connected	0	1.0	1.0		1989-12-31 19:00:00	нн,аалн	ND,ALARM
			26	V_1.151_CEL1:CAV2_D1#78:PHA_CSET	Connected		277.974	277.974		1989-12-31 19:00:00	HHAANH	ND_ALARH
				V_1151_CEL1-CAV2_D1878-AMPL_CSET	Connected	0	1.0	1.0		1989-12-31 19:00:00	HH,AAN	NO_ALANN
			28	V_3.651_CR11.CAV3_D1866.PHA_CSET	Connected	0	172.594	172.594		1989-12-31 19:00:00	HH,AARH	ND_ALARM
			29	V_1.151_CEL1-CAV1_D1066.AMPL_CSET	Connected	0	1.0	1.0		1909-12-31 19:00:00	HHAAH	NO,ALANH
search a snapshot by Es D			Restore Hachine	Compare Live Hachine Save Machine Sn			apphot Compare Snapphots		1 course			
	Search a snapshot by its ID Display Snapshot(s)		Restore Hachine		Compare Live Hachine Stave Machine Snapshot				Compare Snapshots Export Snapshot to Re PV Search			

Figure 3: MASAR service, or save and restore service, under testing with FRIB configuration.

we start commissioning, we may also use it for quick development of small software to flexibly respond to unexpected demand we may encounter in the course of commissioning.

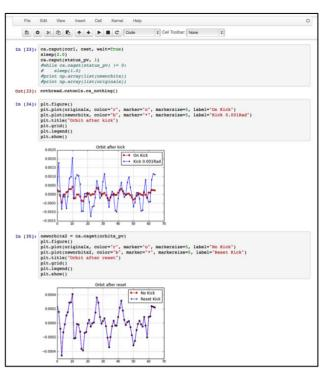
# PRESENT DEVELOPMENT STATUS AND PATH FORWARD

We have been started to port EPICS V4 services to test with FRIB configurations, most of which will be ready for use soon (See Fig. 3 for example). We are now focusing to develop infrastructure necessary for application prototyping, which includes IMPACT-based online model/virtual accelerator and scripting environment (See Fig. 4). It will be followed by prototyping of five major applications we discussed and implementation of the application software.

We adopt staged approach for the commissioning of FRIB linac [7], where we start beam commissioning from ion source and expand the area with beam downstream in a staged way. We are now in coordination with civil construction to accelerate the installation of ion source, and the ion source beam commissioning can be started as early as at the end of 2016. However, the need for physics application for ion source commissioning is limited. The beam commissioning of the next section, or front-end including RFQ, will be started in early 2018. We plan to complete the development of major application software and related software infrastructure with sufficient float to the start of the beam commissioning of this section.

#### SUMMARY

While we have assumed OpenXAL for the architecture for commissioning application software development for FRIB linac, we recently decided to adopt EPICS V4 for the architecture instead of OpenXAL. It enables us to focus on developments to meet FRIB specific requirements while taking advantage of recent development in EPICS V4. Online model is a major area we need significant development and we can utilize TLM which has been developed in-house. We



bution of this work must maintain attribution to the author(s), title of the work, publisher, and DOI

distril

Any

201

used under the terms of the CC BY 3.0 licence (©

è

Content from this work may

Figure 4: IMPACT based virtual accelerator under testing with Python environment.

also plan to develop IMPACT based online model to complement TLM model.

Our goal is to deliver five major applications and related software infrastructure with sufficient float to the start of the beam commissioning of the front-end including RFQ, which is planned in early 2018. We already started to port EPICS V4 services to successfully test with FRIB configurations. We expect to deploy IMPACT-based online mode and scripting environment soon to support prototyping of major applications.

#### REFERENCES

- J. Wei et. al., "FRIB accelerator status and challenges" LINAC'12, Tel Aviv, August 2012, p. 417.
- [2] http://xaldev.sourceforge.net/
- [3] http://epics-pvdata.sourceforge.net/
- [4] Z. He, et al., submitted to Phys. Rev. ST Accel. Beams.
- [5] Z. He et. al., "Beam Dynamics from Quadrupole Components in FRIB Quater Wave Resonators", HB'14, East Lansing, November 2014, p. 108.
- [6] J. Qiang, R. D. Ryne, S. Habib, and V. Decyk, J. Comput. Phys. 163, 434 (2000).
- [7] M. Ikegami et. al., "Commissioning plan for FRIB driver linac", LINAC'14, Geneva, September 2014, p. 152.