INTERPLAY OF BEAM-BEAM, LATTICE NONLINEARITY, AND SPACE CHARGE EFFECTS IN THE SuperKEKB COLLIDER

D. Zhou^{*}, H. Koiso, A. Morita, K. Ohmi, Y. Ohnishi, K. Oide, H. Sugimoto KEK, 1-1 Oho, Tsukuba, Ibaraki 305-0801, Japan Y. Zhang, IHEP, Beijing, China

Abstract

The SuperKEKB B-factory adopts nanobeam scheme for the collision, which consists of large crossing angle and very small vertical beta function at the interaction point. Simulations have revealed that the luminosity of SuperKEKB will be very sensitive to perturbations from various sources. This paper discusses various beam dynamics issues involved in the SuperKEKB collider, including beam-beam, lattice nonlinearity, and space charge effects, as well as their interplay and planned mitigations.

INTRODUCTION

The SuperKEKB is designed with the strategy of socalled nanobeam scheme, which was originally proposed by P. Raimondi for SuperB [1]. The electron and positron beams collide with a horizontal crossing angle of $\theta = 83$ mrad. The horizontal emittances are $\epsilon_{x+} = 3.2$ nm and ϵ_{x-} = 4.6 nm, taking into account the intra-beam scattering effects. The beam sizes at the IP are $\sigma_{x+} = 10.1 \,\mu\text{m}$ and $\sigma_{x-} = 10.7 \,\mu\text{m}$. The overlap area of the two beams is $\Delta s = 2\sigma_x/\theta \approx 0.25$ mm, which is about 1/20 of the nominal bunch length. Another feature of SuperKEKB is the small vertical beta function at IP, which is squeezed to be $\beta_{v+}^* = 0.27$ mm and $\beta_{v-}^* = 0.3$ mm, comparable to the overlap area Δs . The vertical emittances are assumed to be $\epsilon_{v+} = 8.64$ pm and $\epsilon_{v-} = 12.9$ pm, taking into account various intensity-dependent and -independent effects. Comparing with its predecessor, the emittances of SupkerKEKB rings are about 1/5 and 1/20, and the beta functions are about 1/40 and 1/50 of those of KEKB rings in the horizontal and vertical directions, respectively.

Since the KEKB rings, as reviewed in Refs. [2–4], have experienced many beam dynamics issues which affected the luminosity performance, it is expected that the luminosity performance of SuperKEKB will be even more sensitive to various imperfections or perturbations, such as machine errors, lattice nonlinearity, intra-beam scattering, beam-beam interaction, space charge, impedance-driven instabilities, etc. Regarding to the beam dynamics issues associated to the electron-positron colliders, there are reviews in Refs. [5–7]. The progress of next generation B-factory projects have been reviewed in Refs. [8–10], and in Ref. [11] especially the most recent status of SuperKEKB. This paper is dedicated to discussing a few beam dynamics issues which might set challenges for the future commissioning of the SuperKEKB. For more information of beam dynamics is-

5: Beam Dynamics and EM Fields

sues at SuperKEKB, such as intra-beam scattering, electron cloud effects, impedance effects, optics optimization, etc., the interested readers are directed to Refs. [12–16].

BEAM DYNAMICS ISSUES

This section gives a brief overview of some important beam dynamics issues in SuperKEKB. Since most of these issues appear to be more prominent in the low energy ring (LER), we mainly use the LER for illustrations rather than the high energy ring (HER) in the following discussions.

Beam-beam Interaction

It is well accepted that the 'sweet spot' in the tune space for achieving highest luminosity at an electron-positron collider usually locates at an area close to half integer. To search for the best working point in the tune space, luminosity scans are performed for both LER and HER, with the fractional tunes in the range of [0.5, 0.75] and the beam currents set to design values. The tune scan results of luminosity using a weak-strong model for the LER and HER are demonstrated in Fig. 1 with scaled colours, and Fig. 2 show the relevant scans of vertical rms beam sizes. It is seen that the strong synchro-betatron resonances of $2v_x - Nv_s = Integer$ exist in the nanobeam scheme. This is due to the large crossing angle chosen for the purpose of mitigating hourglass effects. Furthermore, the resonances of $v_x + 2v_y + Nv_s = Integer$, $2v_y - v_s = Integer$, and $v_x - v_y - v_s = Integer$ also restrict the choice of working point. The working points have to be kept far enough from these strong resonances. In general, the luminosity is very sensitive to the vertical beam size. With higher beam energy, the electron beam in HER is more robust than the positron beam in LER with respect to the beam-beam driven synchro-betatron resonances. At present, both the main rings of the SuperKEKB are optimized with fractional tunes of [0.53, 0.57]. The working point is selected from islands isolated by the beam-beam resonance lines. But notice that the island areas might shrink when the lattice nonlinearity and machine errors strengthen those resoances [13].

Lattice Nonlinearity

For SuperKEKB, most of the unavoidable lattice nonlinearity is attributed to the interaction region resulting from the extremely small beta functions at IP and low emittances. For examples, the nonlinear terms from the drift space near IP, so called kinematic terms, and the Maxwellian fringe fields of final focus (FF) superconducting quadrupoles will become very important. The dynamic aperture (DA) lim-

WEYB3

^{*} dmzhou@post.kek.jp

6th International Particle Accelerator Conference ISBN: 978-3-95450-168-7

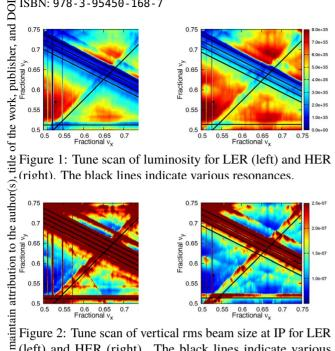


Figure 1: Tune scan of luminosity for LER (left) and HER (right). The black lines indicate various resonances.

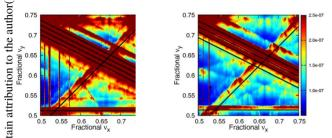


Figure 2: Tune scan of vertical rms beam size at IP for LER (left) and HER (right). The black lines indicate various must resonances.

Any distribution of this work ited by these terms in a circular collider has been studied in Refs. [17, 18]. The aperture in term of initial action variable is written as

$$J_{y} = \frac{\beta_{y}^{*2}}{(1+2|K_{1}|L^{*3}/3)L^{*}}A(\mu_{y}), \qquad (1)$$

where L^* is the distance from the IP to the quadrupole face, 15) K_1 is the quadrupole strength, and $A(\mu_v)$ is a universal ² function in term of vertical phase advance μ_y , which has a licence (© meaning of tune shift in Ref. [18]. The relevant parameters are summarised for some colliders. The value of the scaling factor $J_y/A(\mu_y)$ indicates the difficulty of achieving large 3.0 DA. It turns out that the SuperKEKB has the smallest β_{ν}^* , and is likely the most challenging project. It is also noteworthy that, different from other projects, the FF quadrupole fringes C of SuperKEKB are very strong and its effect on DA is even more severe than the kinematic terms.

terms Table 1: Important Parameters Limiting the Dynamic Aperture for some Colliders. The parameters for CEPC and TLEP are typical design values. Here 'S-' denotes 'SuperKEKB'

Rir	ıg	β_y^* [mm]	$K_1 [m^2]$	<i>L</i> * [m]	J_y/A [µm]
S-F	IER	0.3	-3.1	1.22	0.018
S-L	ER	0.27	-5.1	0.76	0.032
CE	PC	1.2	-0.176	1.5	0.76
TL	EP	1	-0.16	0.7	1.36
KE	KB	5.9	-1.779	1.762	4.22

In addition to the kinematic and FF quadrupole fringes, there are other important sources of lattice nonlinearity resulting from solenoids of 1.5 T field installed for particle detection. And anti-solenoid magnets, which almost overlay with FF quadrupoles, are adopted to compensate the detector solenoid fields. Due to the large crossing angle, the solenoid axis deviates from the beam axis, that generate unwanted fields acting on the beam. The fringe fields of the solenoids can induce the vertical emittance. The beam orbit is curved due to solenoid field in the LER. Consequently, the FF quadrupoles are shifted downside by 1.5 mm in the left side and 1.0 mm in the right side in order to reduce the dipole angle of the corrector coil to adjust the orbit as small as possible. The rotation of the FF quadrupoles around the beam axis and the skew quadrupole correctors are adopted to make the vertical dispersions and the X-Y couplings in IR as small as possible.

Furthermore, the natural chromaticity in SuperKEKB is very large, and approximately 80% of it in the vertical direction is generated by the FF system. So strong sextupoles are installed for chromaticity correction. To suppress the nonlinearity caused by the FF system, correction coils from dipole to octupole components are installed to each FF quadrupoles [19]. Even so, the IR is not transparent for off-momentum or large-amplitude particles. This is illustrated in Fig. 3. A particle is tracked through the LER with synchrotron radiation excitation and damping turned off. The initial conditions are varied by shifting the initial horizontal coordinate. When we observe the vertical motion in the phase space, we do see the vertical amplitude and even the closed orbit grow while the horizontal amplitude increases (see the middle in Fig. 3). This is a clear evidence of nonlinear horizontal-to-vertical coupling. We do the same tracking for a simplified lattice where we remove the solenoids, and simplify the arrangements on FF quadrupoles. It turns out the X-Y coupling disappears. So, we conclude that the solenoids do contribute to lattice nonlinearity in SuperKEKB.

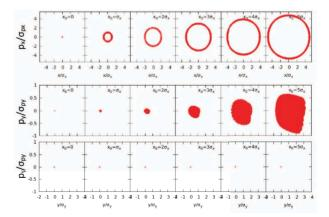


Figure 3: Poincare maps at the IP with increasing horizontal offset from the left to the right. Top: horizontal phase space. Middle: vertical phase space for a baseline lattice. Bottom: vertical phase space for a simplified lattice.

Content from this work may be used under the WEYB3

5: Beam Dynamics and EM Fields

6th International Particle Accelerator Conference ISBN: 978-3-95450-168-7

Space Charge

The first-order space-charge tune shift experienced by particles performing small oscillations around the beam centroid in a uncoupled lattice and for a gaussian bunch can be estimated by

$$\Delta v_i = \frac{1}{4\pi} \frac{2r_e}{\beta^2 \gamma^3} \int_0^C \frac{\lambda \beta_i}{\sigma_i (\sigma_x + \sigma_y)} ds, \qquad (2)$$

with β_x , β_y the beta functions, σ_x , σ_y the horizontal and vertical rms beam sizes, *C* the circumference of the ring, β the relative velocity, and i = x, y. The longitudinal peak density is $\lambda(s) = N/\sqrt{2\pi}\sigma_z(s)$ with gaussian bunch profile assumed. In the absence of linear coupling, the horizontal beam sizes are calculated from emittance via $\sigma_x^2 = \epsilon_x \beta_x + \langle \delta^2 \rangle D^2$ with *D* the dispersion.

Table 2: Estimated Linear Space Charge Tune Shifts for the SuperKEKB and KEKB Rings

	SuperKEKB		KEKB	
	LER	HER	LER	HER
ϵ_x (nm)	3.2	4.6	18	24
ϵ_y (nm)	8.64	11.5	180	240
ξ_x	0.0028	0.0012	0.127	0.102
ξ_y	0.088	0.081	0.129	0.09
Δv_x	-0.0027	-4e-4	-5e-4	-3e-5
Δv_y	-0.094	-0.012	-0.0072	-4e-4

Table 2 summarises the estimated linear SC tune shifts for SuperKEKB and KEKB rings, compared with the beambeam tune shifts. It is seen that the SC tune shifts are very small for KEKB. But for SuperKEKB LER, the SC tune shift in the vertical direction is in the same level as BB tune shift with opposite sign. Though the linear part can cancel each other, the amplitude-dependent tune shifts will not due to their different nonlinear behaviours. The betatron tune footprints for the LER with and without space charge are shown in Fig. 4. The simulations are done using SAD code [20] based a weak-strong model for space charge effect [21]. With working point set to be close to half-integer for seek of good luminosity, the particles will attracted to half-integer resonance and become unstable.

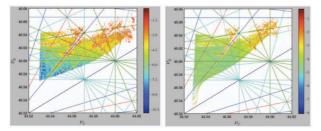


Figure 4: Betatron tune footprint for a baseline lattice of LER without (left) and with (right) space charge effect. Resonance lines from 4th to 7th orders are also plotted.

INTERPLAY OF BEAM-BEAM WITH LATTICE NONLINEARITY AND SPACE CHARGE

Lattice Nonlinearity

The interplay of beam-bam and lattice nonlinearity in SuperKEKB has been studied in Ref. [13], and in other machines it is reviewed in Ref. [22]. We found that their interplay can spread the betatron tune footprint over an extended area, and cause remarkable luminosity loss at SuperKEKB. For the LER, the main source was attributed to the amplitudedependent nonlinearity. Here we present more results of its effects on DA, lifetime and beam tails.

Figures 5 and 6 show the DA calculated by particle tracking using SAD for the LER and HER with and without beambeam interaction [16]. For the LER, The DA is reduced significantly compared with that without the beam-beam effect. The Touschek lifetime is calculated from the fitted sizes of DA. Without beam-beam, the Touschek lifetime is about 600 s for both LER and HER, and almost satisfies the requirement from injection. But with beam-beam, the Touschek lifetime will reduce by around 10% and 85% for HER and LER, respectively. Moving the working point to be closer to half-integer can recover the lifetime for LER, but the loss rate is still more than 50%.

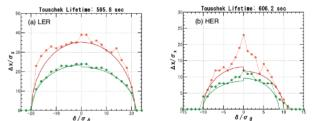


Figure 5: Dynamic aperture for LER (left) and HER (right) without beam-beam.

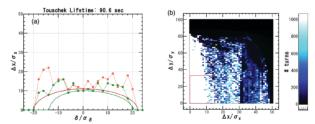


Figure 6: Dynamic aperture for LER with beam-beam in the horizontal-momentum plane (left) and in the horizontal-vertical plane (right). The red square indicate the required injection aperture.

Beam-beam interaction with large crossing angle can generate beam tails [23] that is unwanted by the particle detector. From the comparison of beam tail simulations with pure beam-beam interaction and with lattice nonlinearity included, see the left figures of Figs. 7 and 8, the interplay of beam-beam and lattice nonlinearity does enhance the beam tail of the positron beam in LER. This will cause additional

5: Beam Dynamics and EM Fields

DOI.

and] challenges to the collimation system for protection of particle detector.


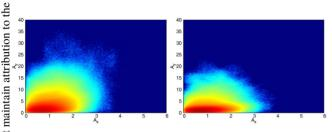


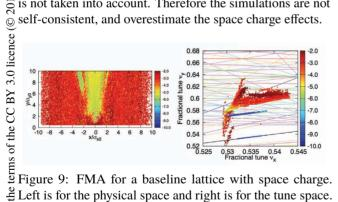
Figure 7: Beam tail simulated by BBWS without (left) and with (right) crab waist.



must Figure 8: Beam tail simulated by SAD for a baseline lattice of LER without (left) and with (right) ideal crab waist.

Space Charge

bution of this work As shown in Fig. 4, the space charge forces drive the particles toward half-integer while beam-beam acts on the opposite direction. When these two forces add on each other, stri ij they will create a strongly distorted footprint for particles in $\hat{\xi}$ the tune space, see Fig. 9. Note that here we used a weakstrong model for space charge, and the blow up in beam sizes 2). is not taken into account. Therefore the simulations are not 201



 $\stackrel{\text{\tiny eff}}{=}$ Left is for the physical space and right is for the tune space. B Resonance lines up to 10th orders are also plotted.

used The luminosity performance as a function of bunch cur-- ec rent products are simulated using BBWS and SAD, as shown ⇒in Fig. 10 and also in Ref. [13]. Adding to the lattice non-Ï linearity, space charge does cause additional luminosity work loss, though its effect is overestimated due to the use of a weak-strong model. It is interesting to observe that SC does compensate BB effect at low beam currents (see the left rom of Fig. 10), where the nonlinear effects of these two forces are not significant. For a simplified lattice with solenoids Content removed and FF quadrupoles simplified, see the right of

Fig. 10, the interplay of BB with lattice nonlinearity and SC relaxes in response to less nonlinearity. Therefore, it is concluded that the nonlinear fields from solenoids and consequent re-arrangements of FF quadrupoles play an important role at SuperKEKB.

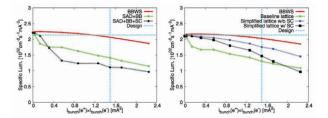


Figure 10: Specific luminosity as a function of bunch current products for the LER. The cyan lines indicate design values. The left and right figures have slight differences in nominal beam parameters.

Detuned Lattice

Detuned lattices will be used in the phase 2 operation of SuperKEKB without VXD detector. For these lattices of LER and HER, the vertical and horizontal beta functions at the IP will be 4 and 8 times the values of baseline lattice. We check the effects of BB, LN and SC for the detuned lattice of LER, and the results are summarised in Fig. 11. It turns out both SC and LN will be much less important for the detuned lattices. Achieving the target luminosity of 1×10^{34} cm 2s 1 is very promising, and reaching the value of 1×10^{35} cm 2s 1 might also be possible by increasing the beam currents.

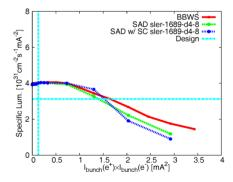


Figure 11: Specific luminosity as a function of bunch current products for the detuned lattice of LER. The cyan lines indicate design values.

MITIGATION SCHEMES

The crab waist is the most promising technique for suppressing the BB resonances in the nanobeam scheme [1,5,23]. As stated in Ref. [5], the crab waist transformation gives a small geometric luminosity gain (around 10% for SuperKEKB) due to the vertical beta function redistribution along the overlap area. However, the dominating effect comes from the suppression of betatron and synchro-betatron

5: Beam Dynamics and EM Fields

resonances arising from the vertical motion modulation by the horizontal betatron oscillations. This is demonstrated by weak-strong simulations for the positron beam as shown in Figs. 7 and 12. At the same time, there will be more choices for working point in the tune space.

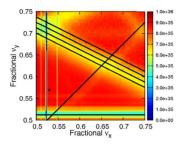


Figure 12: Tune scan of luminosity for LER with crab waist. The black lines indicate various resonances.

In the present design of SuperKEKB, crab waist is not adopted because the LN in the IR is very strong and always cause severe loss of DA and lifetime when crab waist sextupoles are put into the real lattice. For detailed studies of crab waist scheme applied to SuperKEKB, see Ref. [16]. Even with ideal crab waist put at the IP in a real lattice, LN still can weaken the its power in suppressing in the beambeam tails, as shown in the right figure of Fig. 8. All studies strongly suggest that the nonlinear optimisation of the real lattices is a must for successful application of crab waist to SuperKEKB. Unfortunately, this is not very successful up to now. We expected advanced nonlinear analysis techniques, see Ref. [24] for example, applied to the SuperKEKB lattices. For space charge effects, compensation of the linear tune shift is not enough. The amplitude-dependent tune shift also needs to be compensated by dedicated magnets such as octupoles.

SUMMARY AND FUTURE PLANS

The recent design studies of SuperKEKB show that many beam dynamics issues might affect its final luminosity performance and set challenges to the beam commissioning. For examples, the lattice nonlinearity set limit to the dynamic aperture and Touschek lifetime, interplay with beam-beam and cause luminosity loss, and impede the success of applying crab waist. In the LER, space charge is a new issue and its importance has just been recognized recently.

To remedy these challenges, we plan to perform detailed analysis of lattice nonlinearity in SuperKEKB under an international collaboration program. Connecting the ongoing study efforts on SuperKEKB with the design efforts of future circular colliders will benefit both sides.

ACKNOWLEDGMENT

The author D.Z. would like to thank the SuperKEKB team for constant support of this work. Special thanks are due to M. Zobov, Y. Cai, D. Sagan, and A. Chao for helpful discussions.

REFERENCES

- [1] P. Raimondi, 2nd SuperB Meeting, Frascati (2006).
- [2] Y. Funakoshi, et al., Prog. Theor. Exp. Phys. 2013, 03A001.
- [3] Y. Funakoshi, et al., Prog. Theor. Exp. Phys. 2013, 03A010.
- [4] K. Oide, Prog. Theor. Phys., Vol. 122, No. 1, July 2009.
- [5] M. Zobov, Phys. Part. Nucl. 42 (2011) 782-799.
- [6] K. Oide, "Electron-Positron Circular Colliders", *Reviews of Accelerator Science and Technology* Vol. 7 (2014) 35-48.
- [7] F. Zimmermann, "Collider Beam Physics", *Reviews of Accel*erator Science and Technology Vol. 7 (2014) 177-205.
- [8] M. Masuzawa, FRXBMH01, IPAC'10, Kyoto, Japan, 2010.
- [9] M. E. Biagini, WEYA03, IPAC'12, New Orleans, USA, 2012
- [10] K. Akai, TUYB101, IPAC'13, Shanghai, China, 2013.
- [11] T. Miura et al., FRXC1, these proceedings.
- [12] Y. Ohnishi, et al., Prog. Theor. Exp. Phys. 2013, 03A011.
- [13] D. Zhou et al., TUPME016, IPAC'13, Shanghai, China, 2013.
- [14] K. Ohmi et al., TUPRI020, IPAC'14, Dresden, Germany, 2014.
- [15] D. Zhou et al., TUPRI021, IPAC'14, Dresden, Germany, 2014.
- [16] SuperKEKB Technical Design Report, 2014, to be published
- [17] K. Oide and H. Koiso, Phys. Rev. E 47 (1993).
- [18] K. Ohmi, TUPEB015, IPAC'10, Kyoto, Japan, 2010.
- [19] H. Sugimoto et al., TUOAB02, IPAC'14, Dresden, Germany, 2014.
- [20] http://acc-physics.kek.jp/SAD/.
- [21] M. Venturini and K. Oide, LBNL-59511, February 2006.
- [22] Y. Zhang et al., THAMH2, SAP2014, Lanzhou, China, 2014.
- [23] D. Shatilov et al., SB-NOTE-ACC-2008-002 (2008).
- [24] E. Forest et al., EPAC 1994 and LBL-35791 (1994).