FIRST STEP TO MANAGE MIGRATION TO SIEMENS S7-15XX PLCS **USING TANGO FRAMEWORK**

P. Rommeluère^{*}, Y.M. Abiven, A. Buteau, P. Monteiro, Synchrotron SOLEIL, Gif sur Yvette, France S. Minolli[†], Nexeya, Massy, France P. Betinelli, CEATech, Gif-sur-Yvette, France

 16th Int. Conf. on Accelerator and Large Experimental Control Sy

 1000

 FIRST STEP TO MANAGE MIGRA

 USING TANGO

 Yow at the second se $\stackrel{\circ}{\exists}$ is today thinking about a major upgrade of the facilities, 2 and has to adapt its organization to face efficient opera-5 tion and R&D. In this context, automation experts are Ē now merged in a single group. In a middle term, migra- $\frac{1}{2}$ tion from the existing 3XX series PLCs to the new 15XX series will be necessary. As the new 15XX series PLCs do not support Fetch/Write protocol anymore, a first step is the upgrade of TANGO [2] PLCServer. This software z device ensures data exc hange with supervisory applica-Etions using TANGO infrastructure. It opens multiple ₹ TCP/IP connections to the PLC hardware, manages asyn-[§] chronous communication to read/write PLC Data blocks $\stackrel{\circ}{\exists}$ (DB) and acts as a server for other clients. The upgrade of б PLCServer is based on Snap7 [3] open source Ethernet E communication suite for interfacing with Siemens PLCs $\frac{1}{2}$ using the S7 native protocol. This paper details the evolutions, performant the PLCServer. tions, performances and limitations of this new version of Anv

INTRODUCTION

ence in 2003, the SOLEIL synchrotron ence the TANGO software bus as the only intermediate glayer between the devices intended to be read or remotely controlled and the supervision applications. In TANCC the concept of Device Server (DS) 2017).

has been st andardized, as well as the SIEMENS PLC O models. However, the program architectures and the structure of the DBs evolved differently according to the z people in charge of programming PLCs in each groups. In 2017, following SOLEIL reorganization, automation terms experts were grouped in the accelerator and engineering g division to offer homogeneous practices and tools to all support groups for their automation-based control sys-G tems. Approximately 250 configurations are concerned pui for Machine Protection System, vacuum control, Personal used Safety Systems, Radio frequency, beam diagnostics and 置 magnet power supplies.

In order to push the performance limits of the current PLCServer, but also to make it compatible with the new $\frac{1}{2}$ PLCServer, but also to make it compatible with the new generations of SIEMENS PLC, it was decided to publish s a new version of this DS.

patrick.rommeluere@synchrotron-soleil.fr

CURRENT SITUATION

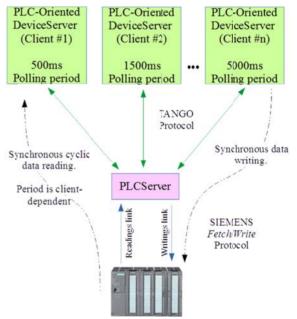
TANGO Device Server Concept

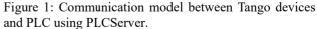
The TANGO system works around the concept of "Device Server ". A device server is a program that deal s specifically with permanent dialogue ("server") with the apparatus ("device"). The PLCServer is a DS (written in C + +) based on a PLC device.

Use of Client/Server Model

The PLCServer is the core of the data exchange mechanism between the SIEMENS 3XX series PLCs and the TANGO software bus. This DS is responsible for performing readings and writes from/to PLC data blocks via a dedicated protocol over TCP/IP and for distributing this data to its clients (see Fig 1).

Clients are higher-level DS. They represent physical equipment such as valves, pumps, gauges, etc. They communicate with the PLCServer via TANGO's internal protocol.





After registering with a PL CServer, clients cyclically address the PLCServer via a polling mechanism to retrieve a data area present in a DB of the target PLC.

[†] sonia.minolli@nexeya.com

The DB number, offset and size of the data area, as well as the polling period are defined in the properties of the client. At each request, the PLCServer synchronously retrieves the requested data via the SIEMENS *Fetch* protocol and transmits it to the requesting client. The writes use the same type of request, via the *Write* protocol, except that they are not cyclical.

THE NEED TO EVOLUATE

Limits of the Current Model

The current PLCServer suffers from a performance loss problem when a significant number (typically a few dozen) of clients registers and makes cyclical read requests. The slow execution of Fetch communication sessions (which are serialized by the PLCServer) delays the refresh of the data in the client DS and even causes timeout if the reading frequency imposed by the client cannot be respected.

Several workarounds have been applied in recent years to push back the number of clients accepted by a PLCServer:

- Increase the polling period of clients to decrease the number of read requests per unit of time.
- Start multiple PLCServers communicating with the same physical PLC, but via different Fetch/Write links declared on separate TCP ports.
- Allow the main program of the PLC (named OB1) to run several empty cycles. Empirically, it was found that the CPU time released thus freed allowed the Ethernet communication to be more efficient.

However, all of these solutions generate operating or configuration constraints. They are unable to cope with the natural increase in the number of physical equipment, and therefore client DS which are linked to PLCs in production at SOLEIL.

Incompatibility with the New PLC SIEMENS Series

Since the mid-2010, SIEMENS has been marketing new PLC series (12XX, 15XX, LOGO) that do not support the *Fetch/Write* communication protocol. With the announcement of the end of the 3XX series PLCs' commercialization by 2022, SOLEIL must adapt its PLCServer if it wish es to be able to use the new PLC series v ia TANGO.

The reasons described above led SOLEIL to decide to provide a new, more efficient and perennial DS: the PLCServerV3.

Constraints of Evolution

The development of the PLCServerV3 is subject to several operational constraints. They are due to the fact that all the PLC configurations of SOLEIL (several hundred) cannot be modified in a time short enough to last within the duration of a machine shutdown and that some PLC must be kept in operational conditions almost all the time. The PLCServerV3 was designed with these constraints in mind:

- No need to change client DS binaries or their properties.
- Requires only little change in the properties of PLCServer.
- No need to change the configuration of the current PLCs communication links.

The goal was to make the PLCServer version change almost transparent for programmers and PLC users whose applications, sometimes old, almost never evolve (and often do not need more communication performance).

For all these reasons, the development efforts of the PLCServerV3 almost exclusively focused the PLCServer/PLC communication layer, without affecting the methods of dialogue between the PLCServer and the clients.

Snap7, the S7 Communication Library for Ethernet

After a study phase of the different software solutions, the Snap7[3] library was chosen. The main characteristics that led to its selection are:

- It bases its communication on the *S7* protocol, which is the native and fastest communication protocol available on all SIEMENS PLCs. *S7* connections do not require PLC-side configuration. In ad dition, *S7* links can coexist with existing *Fetch/Write* links, allowing Snap7 to be used without interfering with the PLC's network configuration and leaving programmers with the choice of when to remove the obsolete *Fetch/Write* links.
- It is available as a C++ library that can be easily interfaced and recompiled with code already developed for the DS.
- It respects the PLCServ er data request template. Snap7 is naturally able to read/write data as the PLCServer does, based on information such as DB number, offset and length of data requested by the clients.
- It is open source, distributed under Lesser General Public License version 3.0 (LGPLv3).
- It is very well documented and kept up to date by its author.

WHAT'S NEW IN PLCSERVERV3

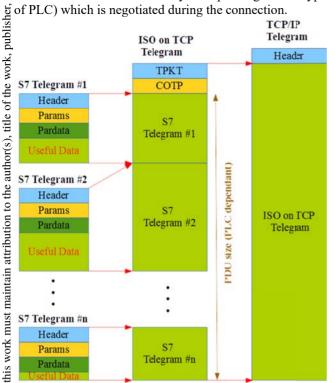
Benefits of Snap7

Data aggregation

Snap7 has a function of aggregating data in the same exchange frame. To reduce the num ber of frames exchanged, the use of this function is preferred. The new PLCServer, known as PLCServerV3, implements an algorithm that groups together the data area to be in order to efficiently fill the frames (see Fig 2). It determines the number of user data area ('UsefulData') encapsulated in *S*7 telegrams (themselves encapsulated in ISO telegrams and the TCP) according to the PDU parameter PDU (Pro-

f tocol Data unit - 240 to 960 bytes depending on the type of PLC) which is negotiated during the connection.

DOI.



[™] Figure 2: Protocol encapsulation and PDU filling optimization.

distribution Communication test and system info functions

Snap7 embeds a simple ping troubleshoot function, used to perform basic communication test.

Snap7 also proposes functions to get CPU or communication module name, state, serial number and other infor-201 mation. Retrieving of ping response and system info is 0 done by PLCServerV3 at very low frequency (typically 3.0 licence every 10 seconds).

Other Enhancements of the PLCServerV3

ВΥ Asynchronism and categorization of clients

In order to minimize the increase in network load when adding clients, an internal threading mechanism decouples exchanges with the PLC from exchanges with clients. terms of The PLCServerV3 transmits data asynchronously between PLC and clients.

Clients who register with PLCServerV3 are classified according to their polling period into two categories:

- be used under the The SLOW category if their polling period is greater than a 'SlowPollingPeriod' (SPP) variable defined in the PLCServerV3 properties.
- this work may The FAST category otherwise, combined with a 'FastPollingPeriod' (FPP).

In operation, clients query the PLCServerV3 with their polling period, but the data is only read from the PLC from with the FPP and SPP periods.

When the PLCServer starts up, two S7 links are established for the readings, one per category of clients. The

writings from the clients (less frequent and non-periodic) are transmitted synchronously via a third link (see Fig 3).

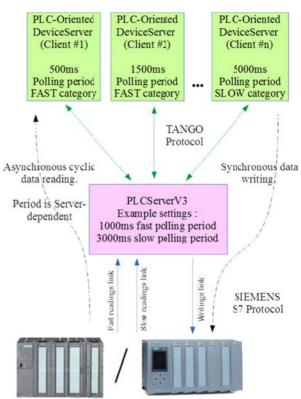


Figure 3: Communication model between Tango devices and PLC using PLCServerV3.

A cache mechanism allows the PLCServerV3 to respond to the clients between two S7 readings without causing timeout even in case of high demand. If the S7 data cannot be acquired with the FPP and SPP periods, an exception is sent to clients to alert them of overload or communication loss.

Other attributes, such as the rates of the data transiting the PLCServerV3, have been added to easily estimate the operating state (see Fig 4).

💰 AtkPanel 5.4 : 104-M-C00/VI/PLC.1 <@srv4.pleiades.rcl>					
File View Preferences Help					
Device is up and ready PLC status: RUN		Close GetClientParameters Init Open ReadClientInputs ReadClientOutput RegisterClient State			
transactionsOK	15874				
transactionsErrors	2				
pingResponse	1 packets transmitted, 1 received, 0% packet loss, time 0ms 🔤				
toPLCDataRate	1714 bytes/s				
fromPLCDataRate	2 bytes/s ····				
plcStatus	8				
activeLinks		3			
Scalar log					

Figure 4: State, status, commands and attributes view of PLCServerV3 in operation.

Table 1. Summary of The Servers features				
Item	PLCServer	PLCServerV3		
Link type	<i>Fetch/Write</i> Must be declared	S7 No configuration needed		
Number of links	2 or 4	3 minimum		
Data reading polling	Synchronous. Period is client de- pendent	Asynchronous Clients are classi- fied according to their polling peri- od into two cate- gories.		
Suitable for 3XX PLC series	Yes	Yes		
Suitable for 15XX PLC series	No	Yes		

Table 1: Summary of PLCServers features

PERFORMANCES, LIMITATIONS AND BUGS

Performances

The main performance sought is that which allows the PLCServerV3 to read data DBs at a frequency equal to or greater than that of data recovery by clients.

Table 2 shows the data rates reached for different DB numbers and sizes, after maximum reduction of the PLCServer reading periods (FPP and/or SPP). These tests were performed in real conditions (i.e. the target PLC is executing a real program and the communication is performed through on a switched network shared with other devices).

Table 2: Performances				
Criteria	CPU315-2DP + CP343	CPU1516-3 PN/DP		
Data Rate for a single DB	12.1 KB/s for 2000 32-bit reals with FPP=660 ms	630 KB/s for 15900 reals with FPP=100 ms		
Data Rate for large number of DBs (Between 10 and 40 Bytes)	2.6 KB/s for 73 clients with FPP=1700 ms plus 40 clients with SPP=5000 ms	Not tested		

Limitations

SPP and FPP limits values

The sum of the reading times of the clients DBs of the same category limits the minimum size of FPP and SPP because the readings are serialized by the PLCServer. This will be improved by spreading the readings over a larger number of *S7* links (applicable only to new PLC series).

Optimized block incompatibility for 15XX PLC series SIEMENS new PLC series o ffers the possibility to use DB with optimized access. These DB do not have a specifically defined structure. The data elements receive only one symbolic name in the declaration and no fixed address in the block. Since Snap7's data request model requires explicitly offset and data length information, it is mandatory to turn off the optimized block access feature in new PLC series.

Known Bugs

A random bug still interferes with the long-term stability of the PLCServerV3. It is infrequent (every 5 hours or so). It manifests itself by a data reception error, then timeout and unrecoverable TCP error. While the search for the cause continues, a workaround is applied. It consists in restarting the connection automatically if this bug occurs.

CONCLUSION

With the PLCServerV3, SOLEIL has a replacement for its current software. It is more efficient and it permits an easy deployment which does not require intervention on PLCs or clients DS in production (see Table 1). It is likely to be installed on a widespread basis in 2018. It is compatible with the new PLC SIEMENS series which could serve as the standard in the future, for SOLEIL and for other institutes using TANGO.

The first stage of the roadmap is fu lfilled. This will be followed by the definition of a strateg y to address Operational Readiness (progressive replacement of the existing install base or maintenance of production configurations up to a long shutdown of the accelerators for major upgrade) as well as the adaptation of the operational organization to the new equipment.

ACKNOWLEDGEMENT

The PLCServerV3 was tested and used on the 'factory of the future' demonstration platform of C EAtech[4] implanted within the Peugeot/Citroen plant of Trémery, introducing TANGO in an industrial environment. 16th Int. Conf. on Accelerator and Large Experimental Control Systems

- facility,
- 16th Int. Conf. on Accelerator and Large Experiment

 1000

 15BN: 978-3-95450-193-9

 16th Int. Conf. 193-9

 17E

 17E

 18EFERENCES

 19E

 19E
 [2] Software toolkit for distributed control systems, suacquisition,

 - [4] French industry innovation accelerator, http://www.cea-tech.fr/ceatech/english/Pages/home-uk.aspx