# ZERO-LENGTH CONFLAT FIN-TYPE NONEVAPORABLE GETTER PUMP COATED WITH OXYGEN-FREE PALLADIUM/TITANIUM

K. Mase<sup>†,1</sup>, T. Kikuchi, Institute of Materials Structure Science, KEK, 1-1 Oho, Tsukuba 305-0801, Japan

Y. Sato, S. Ohno, Graduate School of Engineering Science, Yokohama National University, 79-5 Tokiwadai, Hodogaya-ku, Yokohama 240-8501, Japan

A. Hashimoto<sup>2</sup>, M. Yamanaka, National Institute for Materials Science, Tsukuba 305-0047, Japan

T. Miyazawa, Department of Materials Structure Science, SOKENDAI (The Graduate University

for Advanced Studies), 1-1 Oho, Tsukuba 305-0801, Japan

<sup>1</sup>also at Department of Materials Structure Science, SOKENDAI (The Graduate University for

Advanced Studies), 1-1 Oho, Tsukuba 305-0801, Japan

<sup>2</sup>also at University of Tsukuba, Tsukuba 305-0047, Japan

## Abstract

Nonevaporable getter (NEG) pumps are widely used in synchrotron radiation facilities because they are oil-free, vibration-free, space-saving, lightweight, and energysaving. However, conventional NEG pumps have the following disadvantages: (1) a relatively high activation temperature (typically 300-450 °C for ZrVFe alloy); (2) the requirement for a dedicated power supply and electric feedthroughs; and (3) decreased pumping speeds after repeated cycles of activation and exposure to air. To overcome these disadvantages, we have developed a new zero-length conflat (CF) fin-type NEG pump with a DN 160 CF that uses oxygen-free Pd/Ti thin films as a new NEG material for evacuating residual H<sub>2</sub> and CO. The advantages of the new NEG pump are as follows: (1) it can be activated by baking at 150 °C; (2) no dedicated power supply or electric feedthrough is required; (3) pumping speeds do not degrade even after repeated cycles of activation and exposure to air; and (4) the unit is spacesaving and lightweight.

## **INTRODUCTION**

A nonevaporable getter (NEG) pump evacuates residual reactive gases at room temperature after it has been activated under clean ultrahigh vacuum (UHV) conditions [1-3]. However, the activation temperature of conventional NEG pumps is relatively high (typically 300-450 °C for ZrVFe alloy). In 1997, Benvenuti et al. proposed the idea of depositing a NEG thin film on the inner walls of a vacuum chamber to achieve a UHV after baking [4-6]. They named this method 'NEG coating'. A thin film of TiZr, deposited by direct-current (DC) magnetron sputtering, with an activation temperature of 250 °C, was proposed for use as the NEG coating [4-6]. Shortly thereafter, it was reported that TiZrV thin films deposited by DC magnetron sputtering could be activated by baking at 180 °C for 24 hours [7, 8]. This TiZrV coating were used with great success at CERN and has now been adopted in accelerator facilities around the world [9].

Core technology developments

Another disadvantage of a conventional NEG is that repeated activation and exposure to air results in oxidation of the surface, degrading its pumping performance. To overcome this disadvantage, a method was developed involving the sequential deposition of TiZr or TiZrV and involving the sequential deposition of TiZr or TiZrV and Pd by DC magnetron sputtering (Pd/TiZr or Pd/TiZrV) [10-13]. Pd surface is capable of dissociating H<sub>2</sub> molecules into their constituent H atoms at room temperature, and the resulting H atoms diffuse into the bulk of the Pd [14]. Pd surface is also capable of chemisorbing CO at room temperature [15]. Consequently, Pd/TiZr and Pd/TiZrV can evacuate H<sub>2</sub> and CO at room temperature after activation. Because Pd surface does not readily oxidize, its pumping performance should not deteriorate after repeated activation and exposure to air. In fact, Mura, and Paolini reported that Pd/TiZrV is activated by baking at 150 °C and that it pumps H<sub>2</sub> and CO at room temperature; moreover, the pumping speed for H<sub>2</sub> does not decrease even after 30 cycles of activation and exposure to air [12].

Recently Mase *et al.* developed a new method for depositing a Pd-overcoated NEG thin film without using sputtering [16, 17]. Their NEG was fabricated by sequential sublimation of Ti and Pd under UHV at  $10^{-7}$  to  $10^{-8}$  Pa. This new NEG was named 'oxygen-free Pd/Ti' because its oxygen content was estimated to be less than 0.05% [17]. Kikuchi *et al.* developed a prototype of a NEG pump with a DN 160 conflat (CF) flange that used oxygen-free Pd/Ti (Fig. 1) [18]. Here, we report the development of a zero-length CF fin-type NEG pump [19]. This NEG pump can be easily fabricated by using a ring to which fins are attached. The pumping speeds of the NEG pump for H<sub>2</sub> and CO were measured by the orifice method [20].



Figure 1: Schematic showing the activation and pumping mechanisms of oxygen-free Pd/Ti deposited on stainless-steel SS304L. Reproduced from Ref. [18].

<sup>†</sup> mase@post.kek.jp

#### **EXPERIMENTS**

The vacuum vessel for the zero-length CF fin-type NEG pump (Fig. 2) consisted of a ring to which were attached 23 parallel fins (Fig. 3) and a DN 160 CF flange with a cylindrical space. Each fin was 0.2 mm thick and all the parts consisted of stainless steel 316L (SS316L). The vacuum vessel was placed on the side port of an apparatus for oxygen-free Pd/Ti deposition [18]. The Pd and Ti evaporator contained Pd and Ti filaments (Fig. 4). The fins were oriented perpendicularly to the Pd and Ti filaments, so that both sides of each fin were coated with oxygen-free Pd/Ti. H<sub>2</sub> and CO molecules entering between the fins are repeatedly adsorbed and desorbed in the spaces enclosed by the fins and the bottom, thereby increasing the probability of their sorption by the oxygen-free Pd/Ti thin film.

The oxygen-free Pd/Ti thin film was deposited on the vacuum vessel by the following procedure. The apparatus for oxygen-free Pd/Ti deposition was baked at 150 °C for 24 h. At the end of the baking period, the Ti and Pd filaments were degassed through heating by a direct current of 25 A for one hour for the former and at 19.5 A for 40 minutes for the latter. When the UHV chamber was cooled to room temperature, the pressure reached  $1.7 \times 10^{-8}$  Pa. The Ti filament was sublimated at about 47.5 A for three hours, and then the Pd filament was sublimated at about 33.0 A for five hours.

Pumping speeds of the NEG pump for H<sub>2</sub> and CO were measured by the orifice method [20]. Details of the pumping-speed measurements were similar to those reported in Ref. 18.



Figure 2: The vacuum vessel for the zero-length CF fintype NEG pump before oxygen-free Pd/Ti deposition.



Figure 3: Ring with fins for the zero-length CF fin-type NEG pump before deposition of oxygen-free Pd/Ti. Reproduced from Ref. 19, with the permission of the Particle Accelerator Society of Japan (PASJ).



Figure 4: The Pd and Ti evaporator.

## **RESULTS AND DISCUSSION**

The morphologies of oxygen-free Pd/Ti thin films on the fins and the bottom were examined by scanning electron microscopy, scanning transmission electron microscopy, and energy-dispersive X-ray spectroscopy. The Ti thin film was completely coated with Pd on the bottom, whereas the fins were covered by oxygen-free Pd/Ti nanostructures.

Figures 5 and 6 show the measured pumping speeds of the zero-length CF fin-type NEG pump for H<sub>2</sub> as a function of the pumped quantity after baking at 150 °C for 12 hours. The pumping speeds for H<sub>2</sub> were estimated to be about 2800, 1500, and 750 L s<sup>-1</sup> for pumped quantities of  $3 \times 10^{-4}$ ,  $3 \times 10^{-3}$ , and 10 Pa L, respectively. The pumping speed for H<sub>2</sub> decreased rapidly at about 200 Pa L. This suggests that saturation of the oxygen-free Pd/Ti nanostructures on the fins as a result of H sorption occurred when 200 Pa L of H<sub>2</sub> was absorbed. Figure 7 shows the measured pumping speeds of the zero-length CF fin-type NEG pump for CO after baking at 150 °C for 12 hours. The pumping speed for CO at a pumped quantity of  $1 \times 10^{-3}$  Pa L was about 1550 L s<sup>-1</sup>. The pumping speed for CO dropped to almost zero at 20 Pa L. This result

title of the work, publisher, and DOI

maintain attribution to the author(s).

must 1

work

suggests that the oxygen-free Pd/Ti surface was almost completely covered with CO when 20 Pa L of CO was adsorbed.

This technology has been transferred to Baroque International Inc. and Irie Koken Co., Ltd.; as a result, more-sophisticated zero-length CF fin-type NEG pumps become with superior pumping properties have commercially available [21].

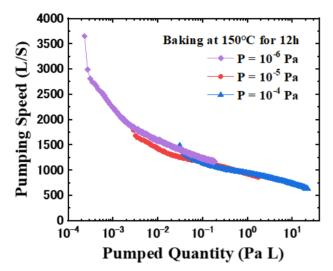


Figure 5: Pumping speeds of the zero-length CF fin-type NEG pump in various introduction pressures (P) of H<sub>2</sub> after baking at 150 °C for 12 hours. Reproduced from Ref. 19, with the permission of the PASJ.

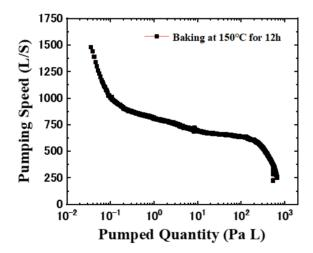
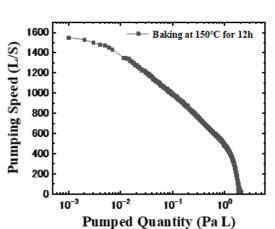


Figure 6: Pumping speeds of the zero-length CF fin-type NEG pump for H<sub>2</sub> after baking at 150 °C for 12 h, when the H<sub>2</sub> introduction pressure was  $1 \times 10^{-4}$  Pa.



maintain attribution to the author(s), title of the work, publisher, and DOI

must

work 1

this '

ot

distribution

Any 6

2021).

3.0

ВΥ

20

the

of

terms

under the

be used

may

Content from this work

8

Figure 7: Pumping speeds of the zero-length CF fin-type NEG pump for CO after baking at 150 °C for 12 h The CO introduction pressure was  $1 \times 10^{-4}$  Pa. Reproduced from Ref. 19 with the permission of the PASJ.

#### CONCLUSION

We have developed a zero-length CF flange fin-type NEG pump and have evaluated its pumping speeds for H<sub>2</sub> and CO. The pumping speed for H<sub>2</sub> at a pumped quantity of  $3 \times 10^{-3}$  Pa L was estimated to be about 1500 L s<sup>-1</sup>, whereas the pumping speed for CO at a pumped quantity of  $3 \times 10^{-3}$  Pa L was estimated to be about 1550 L s<sup>-1</sup>. This NEG pump can be used for accelerators, beamlines, and endstations in SR facilities because it can be activated by baking at 150 °C for 12 hours. Research is being carried out to improve the pumping speeds further. Moresophisticated zero-length CF fin-type NEG pumps have since become commercially available [21].

#### ACKNOWLEDGEMENTS

icence (© This work was partly supported by the Matching Planner Program from the Japan Science and Technology Agency (JST) (VP29117940903), Grants-in-Aid for Scientific Research (JSPS KAKENHI Grant Nos. JP17K05067 and JP19K05280), TIA-Kakehashi grants (TK18-014 and TK19-035), joint research with Baroque International Inc. (18C208), joint research with Irie Koken Co., Ltd. (18C220), and a 2019 Takahashi Industrial Economic Research Foundation research grant (08-003-172). We would like to thank Mr. Tomohiro Okada (Tokyo Gakugei Univ.) and Mr. Hiromu Nishiguchi (Baroque International Inc.) for their invaluable advice and support.

## REFERENCES

- [1] C. Boffito, B. Ferrario, P. della Porta, and L. Rosai, "A nonevaporable low temperature activatable getter material", J. Vac. Sci. Technol., vol. 18, pp. 1117-1120, 1981. doi.org/10.1116/1.570852
- [2] C. Benvenuti and P. Chiggiato, "Pumping characteristics of the St707 nonevaporable getter (Zr 70 V 24.6-Fe 5.4 wt %)", J. Vac. Sci. Technol. A., vol. 14, pp. 3278-3282, 1996.doi.org/10.1116/1.580226

Mech. Eng. Design of Synchrotron Radiat. Equip. and Instrum. ISBN: 978-3-95450-229-5 ISSN: 2673-5520

- [3] P. Manini, "Non evaporable getter (NEG) pumps: A route to UHV-XHV", *AIP Conf. Proc.*, vol. 1149, pp. 1138–1142, 2009. doi.org/10.1063/1.3215608
- [4] C. Benvenuti, "Pumping device by non-vaporisable getter and method for using this getter", PCT Patent WO 1997/049109, Dec. 24, 1997.
- [5] C. Benvenuti, P. Chiggiato, F. Cicoira, and Y. L'Aminot, "Nonevaporable getter films for ultrahigh vacuum applications", J. Vac. Sci. Technol. A. vol. 16, pp. 148–154, 1998. doi.org/10.1116/1.580963
- [6] C. Benvenuti, P. Chiggiato, F. Cicoira, and V. Ruzinov, "Decreasing surface outgassing by thin film getter coatings", *Vacuum*, vol. 50, no. 1–2, pp. 57–63, May–June 1998. doi.org/10.1016/S0042-207X(98)00017-7
- [7] C. Benvenuti *et al.*, "Influence of the elemental composition and crystal structure on the vacuum properties of Ti–Zr–V nonevaporable getter films", *J. Vac. Sci. Technol. A.*, vol. 19, pp. 2925–2930, 2001. doi.org/10.1116/1.1414122
- [8] C. Benvenuti *et al.*, "Vacuum properties of TiZrV nonevaporable getter films, *Vacuum*, vol. 60, no. 1–2, pp. 57– 65, Jan. 2001.

doi.org/10.1016/S0042-207X(00)00246-3

- [9] P. Chiggiato and P. C. Pinto, "Ti-Zr-V non-evaporable getter films: From development to large scale production for the Large Hadron Collider", *Thin Solid Films*, vol. 515, no. 2, pp. 382–388, Oct. 2006. doi.org/10.1016/j.tsf.2005.12.218
- [10] C. Benvenuti, "Arrangement and method for improving vacuum in a very high vacuum system" PCT/EP 1998/000978, Feb. 20, 1998.
- [11] C. Benvenuti, P. Chiggiato, F. Cicoira, Y. L'Aminot, and V. Ruzinov, "Vacuum properties of palladium thin film coatings", *Vacuum*, vol. 73, pp. 139–144, 2004. doi.org/10.1016/j.vacuum.2003.12.022
- M. Mura and C. Paolini, "Use of getter-catalyst thin films for enhancing ion pump vacuum performances." *J. Vac. Sci. Technol. A*, vol. 25, pp. 1234–1239, 2007. doi.org/10.1116/1.2731348

- [13] C. Paolini, M. Mura, and F. Ravelli, "Efficient combining of ion pumps and getter-palladium thin films", J. Vac. Sci. Technol. A, vol. 26, pp. 1037–1041, 2008. doi.org/10.1116/1.2834685
- M. Wilde, M. Matsumoto, K. Fukutani, and T. Aruga, "Depth-resolved analysis of subsurface hydrogen absorbed by Pd(100)", *Surf. Sci.* vol. 482–485, pp. 346–352, 2001. doi.org/10.1016/S0039-6028(01)00727-0
- [15] X. Guo and J. T. Yates, Jr., "Dependence of effective desorption kinetic parameters on surface coverage and adsorption temperature: CO on Pd(111)", J. Chem. Phys., vol. 90, pp. 6761–6766, 1989. doi.org/10.1063/1.456294
- [16] K. Mase and T. Kikuchi, "Non-evaporable getter coated component and chamber, manufacturing method and manufacturing apparatus, PCT/JP 2017/042682, Nov. 28, 2017.
- [17] T. Miyazawa *et al.*, "Oxygen-free palladium/titanium coating, a novel nonevaporable getter coating with an activation temperature of 133 °C", *J. Vac. Sci. Technol. A.*, vol. 36, p. 051601, 2018. doi.org/10.1116/1.5037023
- [18] T. Kikuchi, T. Miyazawa, H. Nishiguchi, and K. Mase, "Development of a new NEG pump using oxygen-free Pd/Ti thin film", *AIP Conf. Proc.*, vol. 2054, p. 060046, 2019. doi.org/10.1063/1.5084677
- [19] Y. Sato, T. Kikuchi, T. Miyazawa, S. Ohno, and K. Mase, "Development of fin-type ICF zero-length nonevaporable getter (NEG) pump using oxygen-free Pd/Ti coating", in *Proc. 16th Annu. Meet. Particle Accelerator Soc. Japan*, Kyoto, Japn, July 31–Aug. 3, 2019, paper FRPH017 (in Japanese), pp. 907-910. https://www.pasj.jp/web\_publish/pasj2019/pro ceedings/PDF/FRPH/FRPH017.pdf
- [20] M. H. Hablanian, "Recommended procedure for measuring pumping speeds", J. Vac. Sci. Technol. A., vol. 5, pp. 2552– 2557, 1987. doi.org/10.1116/1.574420
- [21] Baroque International Inc., "Oxygen-free Pd/Ti-coated nonevaporative getter (NEG) pump" (in Japanese), https://www.baroque-inc.co.jp/custom.html